## SGLOBAL PUMP A MERSINO COMPANY 8GHT SAE MOUNT GLOBAL HIGH PERFORMANCE TRASH



Global Pump<sup>®</sup> High Performance Trash pumps are specifically designed to effectively handle a wide-range of liquids from water to sewage and sludge that can contain solids and other material.

Global Pump High Performance Trash pumps provide a dependable, highly efficient solution. The model 8GHT SAE Mount is capable of achieving maximum flows of 4,550 gpm (1,033 m<sup>3</sup>/h) and maximum total head of 261' (79.6 m) while handling solids up to 4" (101.6 mm) in diameter.

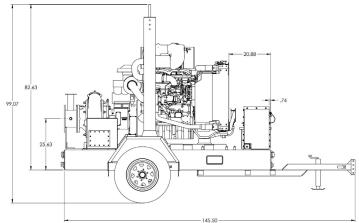
The standard 8GHT SAE Mount is SAE flange mounted to a water-cooled, 4-cylinder diesel engine. Alternative drives are available including electric motors.

Gbobal Pump's unique front pullout cartridge seal provides ease of maintenance as it can be quickly changed in the field, thereby reducing downtime and expense.

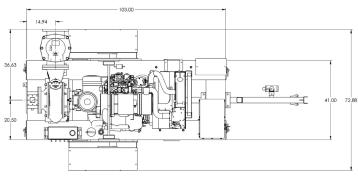
Features the Global Pump Auto Prime automatic priming system.

FEATURES	OPTIONS
Global Pump's rugged, heavy duty pumps are engineered specifically for portable application.	Fuel tanks for extended run times and/or remote location as required.
Available with a variety of priming systems, including the Global Pump Auto Prime automatic priming system (compressor-fed venturi priming) or a diaphragm priming system.	Skid mounted or highway trailer with integral fuel cell/chassis, lights, fenders, tie downs, lifting bail, front and rear jacks.
Dry running mechanical seal.	Optional CD4MCu stainless steel for abrasion and corrosion resistance.
Pump casings hydrostatically tested to 50 psig (345 kPa) above the peak casing design pressure.	Global Pump SoundGuard sound attenuated enclosure options.
Standard engine control panel provides preset emergency shutdown protection and allows the addition of automatic level control.	Hose racks, accessory containers and other custom features available as required.
Close coupled SAE mount to engine.	Wide range of suction and discharge fittings including Global Pump's own "QD" Quick Disconnect fittings and accessories.

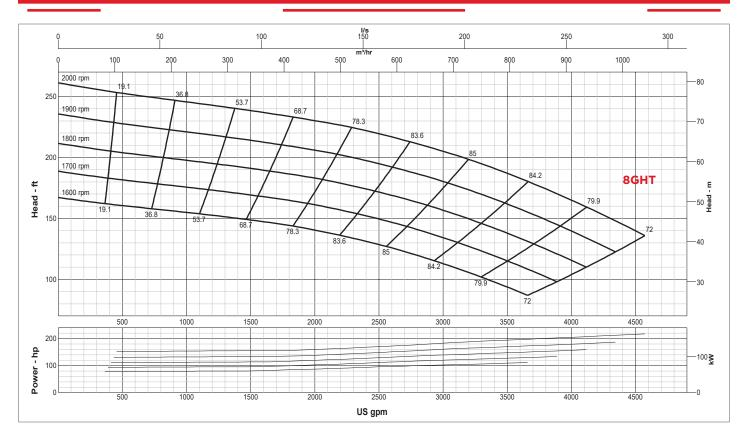
## 8GHT SAE MOUNT GLOBAL HIGH PERFORMANCE TRASH



	SPECIFICATIONS		
	Connections	8" (200 mm) ANSI Flanges	
	Max Pump Speed	2,000 rpm	
	Max Flow	4,550 gpm (1,033 m <sup>3</sup> /h)	
	Max Head	261' (79.6 m)	
	Max Static Priming Lift	28′ (8.5 m)	
	Temperature Limit	160°F (70°C)	-
	Solids Handling Capability	4" (101.6 mm)	
	Max Casing Pressure	125 psig (862 kPa)	
	Fuel Cell	108 gallons (409 liters)	
	Dry Weight	5,600 lbs	



	PUMP MATERIALS	
	Casing	Cast Iron (CD4MCu Option)
	Impeller	Cast Iron (CD4MCu Option)
	Bearing Housing	Cast Iron
8	Bearing Lubrication	Grease
	Shaft/Shaft Sleeve	431 Stainless Steel
	Seal	Silicon Carbide on Silicon Carbide
	Chassis/Fuel Cell	Steel
	Non-Return Valve	Nitrile Fitted Cast Iron



## **GLOBAL PUMP**

GLOBAL PUMP 10162 East Coldwater Road, Davison, MI 48423 Tel - 810.653.4828 Fax - 810.658.0632 1.866.360.PUMP www.globalpump.com

© 2023 Global Pump

Specifications reflect model pictured and are subject to revision without notice. Global Pump is not liable for any consequential, incidental or indirect damages relating to these specifications.